Religion:

- There are 4 types of prayers: Praise, Sorrow, Petition, and Thanksgiving.
- Complete the 4 types of prayer activity by sorting the prayers into which category they fit in. Then you can write your own prayers for each category!
- Pray your own 4 prayers with a family member or on your own. Sit quietly in prayer and listen to what God is telling you in your heart.

<u>Math:</u>

- reinforce the concept of counting money
- Complete money counting sheet
- <u>https://youtu.be/Z7hwaeaDk-I</u>
- A song to continue learning <u>https://youtu.be/MbtmucV-U2c</u>

Handwriting and Spelling

- Write our spelling words (listed on folder) in a sentence on the included paper or any lined paper you have at home. Bonus if you can get 2 words in one sentence!
- Notice the form of your letters. Did you include capital at the beginning and an ending mark?

Reading:

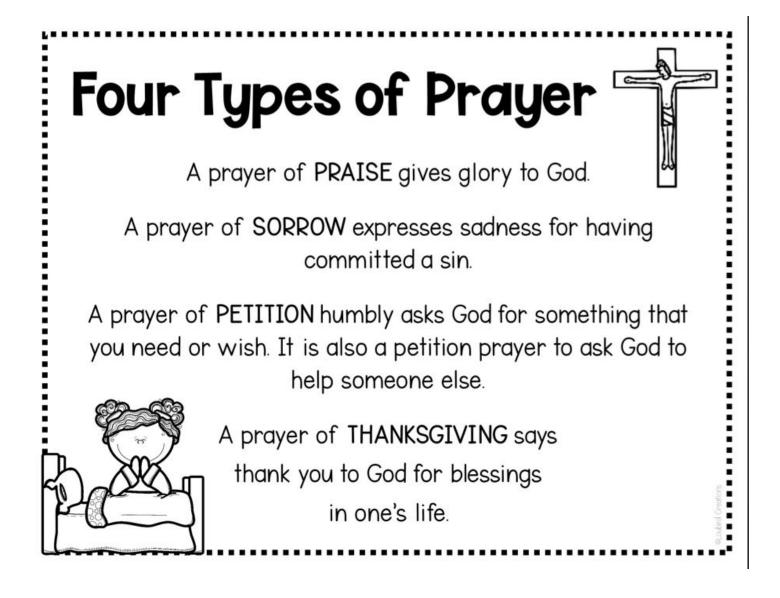
- Read about penguins. Remember, an opinion tells what someone thinks, like they are cute or Penguins are fun.
- Use your crayon like a highlighter to tell where you find each answer in the story.

<u>Writing:</u>

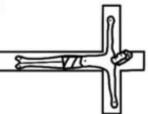
- Write about what your favorite bug is with the paper below! Make sure you use all you know about writing. Write long and strong (use the back if needed), and try to do mostly on your own.
- Use the picture handwriting paper or any paper you have at home.
- Remember to start each sentence with an uppercase letter, leave a space between each word, put a period at the end of the sentence, and have your picture match the words.

Optional Extra Activity Ideas:

- Practice math skills on the IXL website
- Print your own play money to practice counting:
 <u>https://www.dadsworksheets.com/worksheets/money-printable-play-money.html</u>
- Have "quiet reading" time
- Practice the words in your envelope (or the on the back of folder)
- Exercise inside or outside
- Say your prayers throughout the day



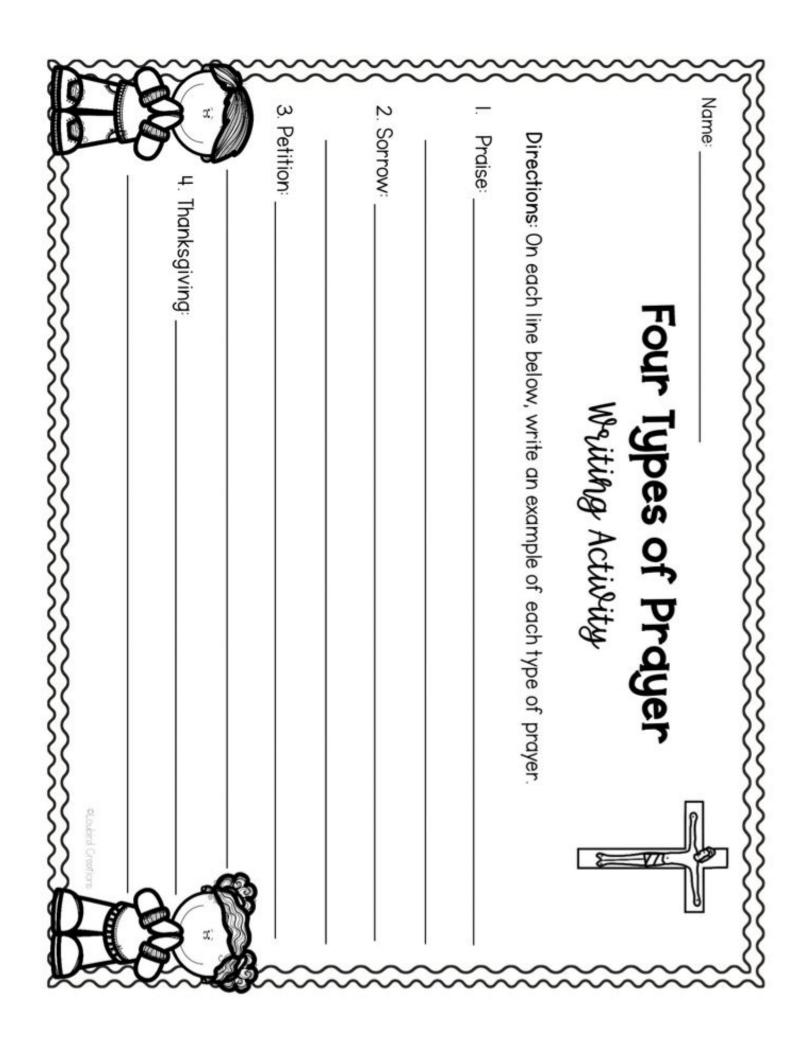
Four Types of Prayer Souting Activity



type of prayer on the chart provided. Directions: Cut out each prayer below. Paste each one under the correct

All glory and praise to you, Lord!	Thank you for my home.
I love you, Lord.	God, please help my brother feel better:
Thank you for this beautiful day.	I'm sorry for not listening to my mom.
Forgive me for saying mean words.	Thank you, God, for my family.
I'm sorry for all my sins.	Please help me do my best today.
Please watch over me, Lord.	God is great!

eLoubird Creations






Counting money - pennies, nickels & dimes

Grade 1 Counting Money Worksheet

Add the coins.



Name:		Date:					
I loady is: 🚞		Wednesday (Thursday) Inday					
What is your favorite bug?							
grasshopper	beetle /	Draw a Picture					
<u>Har</u>		RECord 2016					
caterpillar	ladybug	COnchrist Boll in					
I used capit	al letters. 😭 I used :	spaces. 😭 I used punctuation.					

Name

Penguins

<u>Directions:</u> Read the passage on the left 3 times to practice fluency. Color a snowflake each time you read. Then, complete the comprehension tasks on the right.

Penguins

Penguins are very interesting birds! Penguins are birds that cannot fly. Instead of having wings for flying like other birds, penguins have flippers. The flippers help them swim in the water. Penguins spend half of their time in the water and half of their time on land.

Penguins can live in cold habitats and warm habitats. In cold temperatures, penguins huddle together to keep warm. They eat fish and other sea life they catch underwater. Many penguins eat shrimp, krill, and squid.

Penguins like to play with each other. They like to slide on their tummies through the snow and the ice. They also like to dive in the water. Penguins are fun to learn of the to the to

Read & Look Back:

Use a yellow crayon to highlight the opinion statement in this passage.

Use a blue crayon to highlight one way penguins are different than most birds.

Use a red crayon to highlight the text that states what penguins eat.

Read & Respond:

Write one interesting fact you learned about penguins.

Created © 2013 by Christina DeCarb

Name _____

Date _____